

HR Dashboard

Full Insights


Home

Detail


Action

Total Employee

1480



Male
889
60%



Female
591
40%

Promotion

534

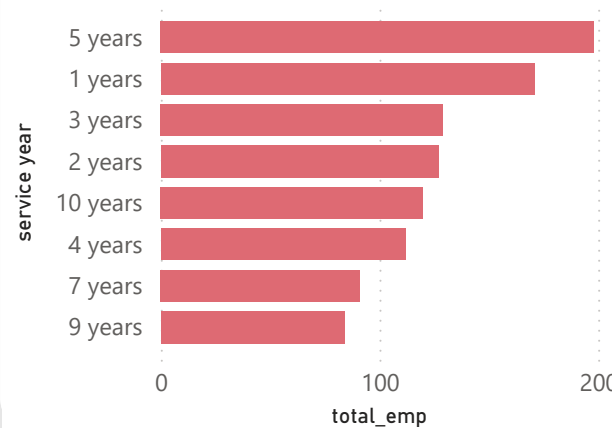
36%

No Promotion

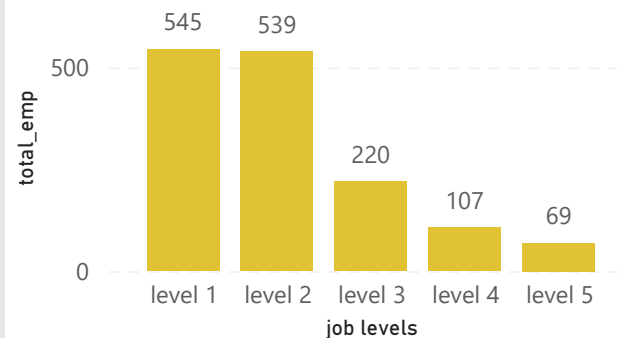
946

64%

total_emp, female and male by service year



total_emp, female and male by job levels



Retrenched

1,009

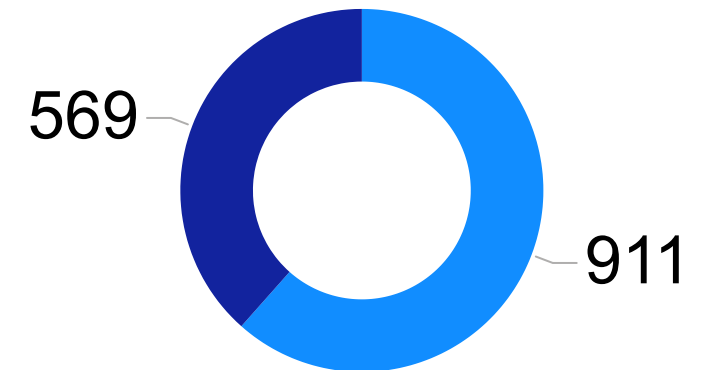
68%

On Service

471

32%

Far away Near






HR Dashboard

Full Insights


Total Employee

1480

Male

889

60%


Female

591

40%

Employee name	promotion
Abe J Macleod	1
Abe X Paro	1
Abram Q Keffer	1
Adalberto W Creek	1
Adelaide L Harrop	1
Adelia U Villagomez	1
Adella U Foushee	1
Ahmed C Minch	1
Aiko Blossom	1
Aileen Hiltz	1
Albert Z Dunford	1
Alease Y Lander	1
Total	534

Employee name	Retrenched
Abbey Schindler	1
Abe Morales	1
Abram Q Keffer	1
Adalberto W Creek	1
Adam B Katzer	1
Adelaide L Harrop	1
Adele M Burnam	1
Adella U Foushee	1
Adelle E Brunner	1
Adriana O Medved	1
Agnes D Doud	1
Ahmed I Strone	1
Total	1,009



Total Employee

1480



Male

889

60%

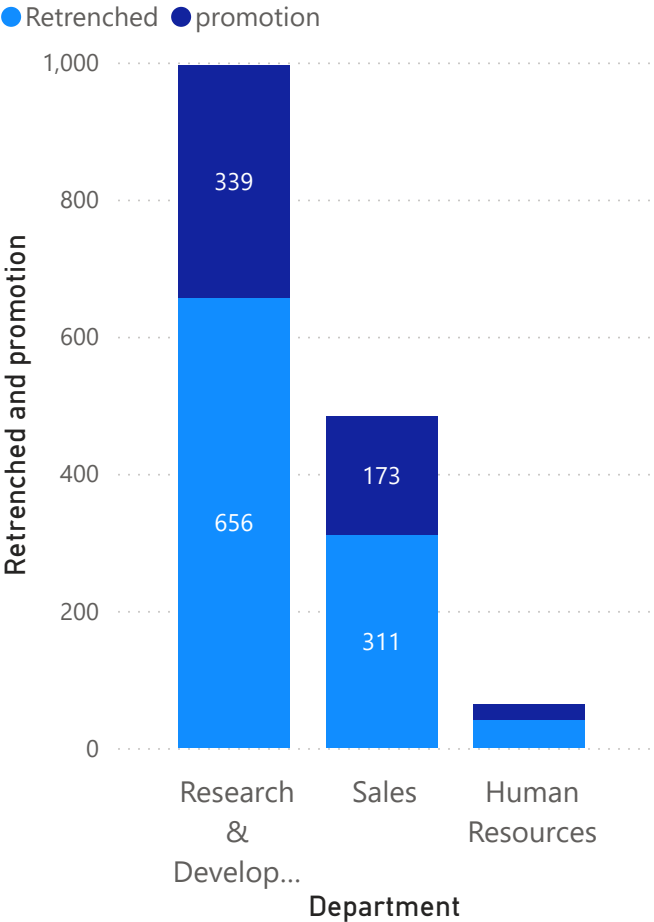


Female

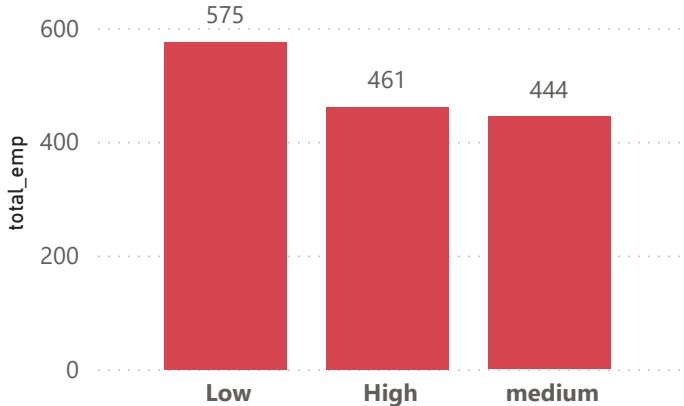
591

40%

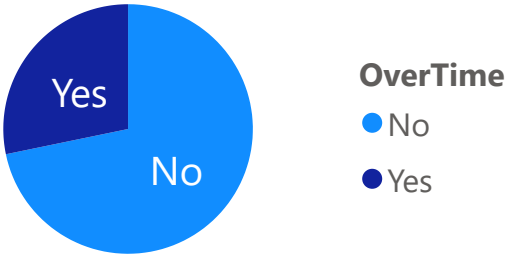
Retrenched and promotion by Department



Job Satisfaction



total_emp by OverTime



Job Satisfaction

JobRole	total_emp	Retrenched	promotion
Healthcare Representative	132	105	53
Human Resources	52	32	15
Laboratory Technician	261	147	69
Manager	102	85	64
Manufacturing Director	147	116	51
Total	1480	1,009	534