

Sales Dashboard of
Etsy Market



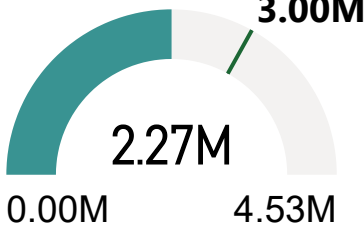
Select by Segment

All

Select by Ship Mode

All

Sum of Sales



Sales by Year

- ☐ Select all
- ☐ 2016
- ☐ 2017
- ☐ 2018
- ☐ 2019

Total Sales

2.27M

Total Profit

286.40K

Total Quantity

38K

Total Transitions

9993

Total Customers

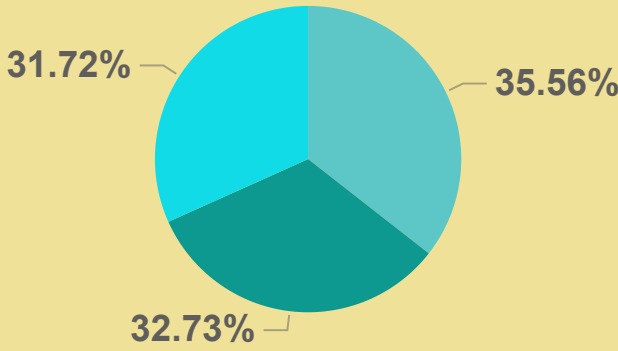
793

Sum of Sales by State

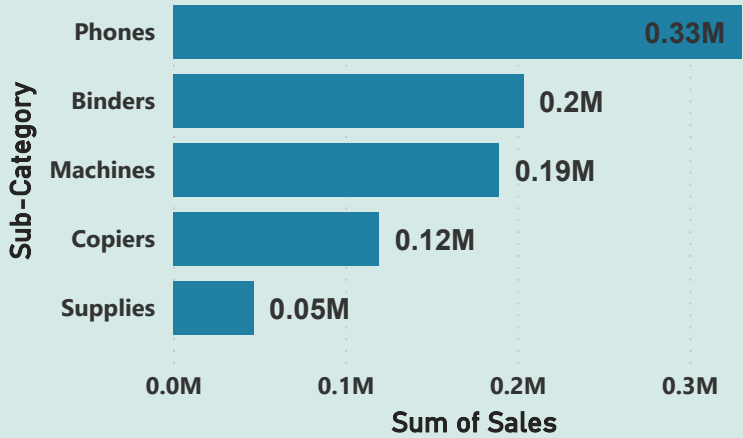
California ▲ 457687.6315000003

Sum of Sales by Category

Categ... ● Techn... ● Furnit... ● Office ...

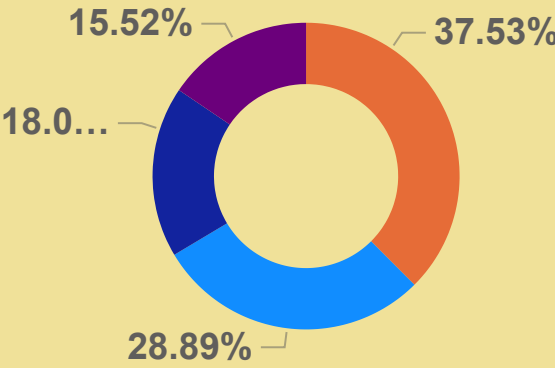


Sum of Sales by Sub-Category (Top 5)



Sum of Profit by Region

Region ● West ● East ● South ● Central



Select by Month

- ☐ Select all
- ☐ January
- ☐ February
- ☐ March
- ☐ April
- ☐ May
- ☐ June
- ☐ July
- ☐ August
- ☐ September
- ☐ October
- ☐ November
- ☐ December

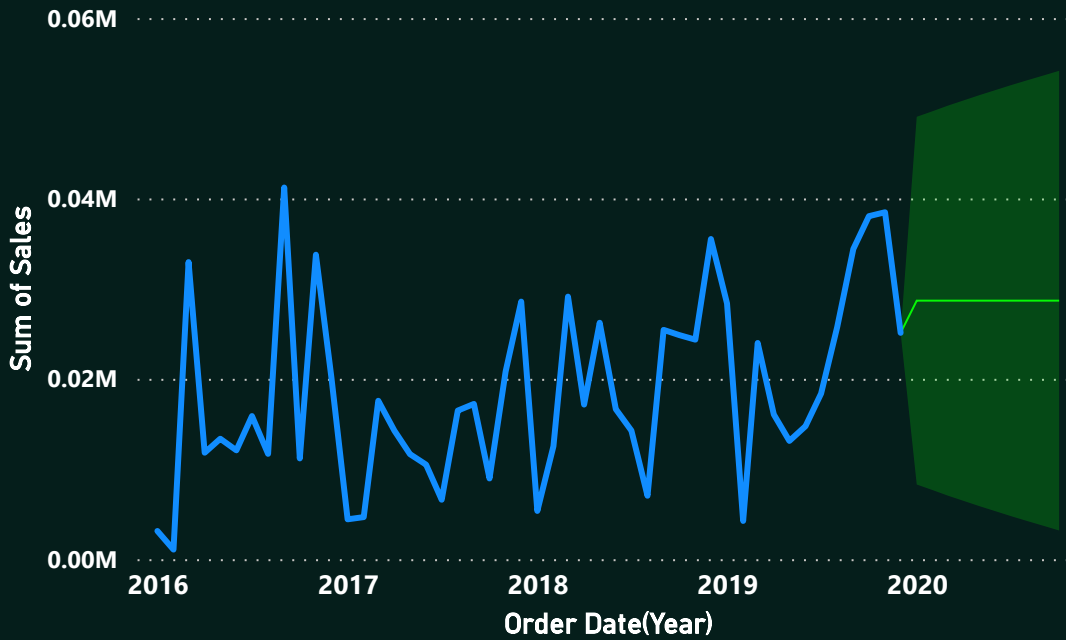
Select by State

All

Select by Region

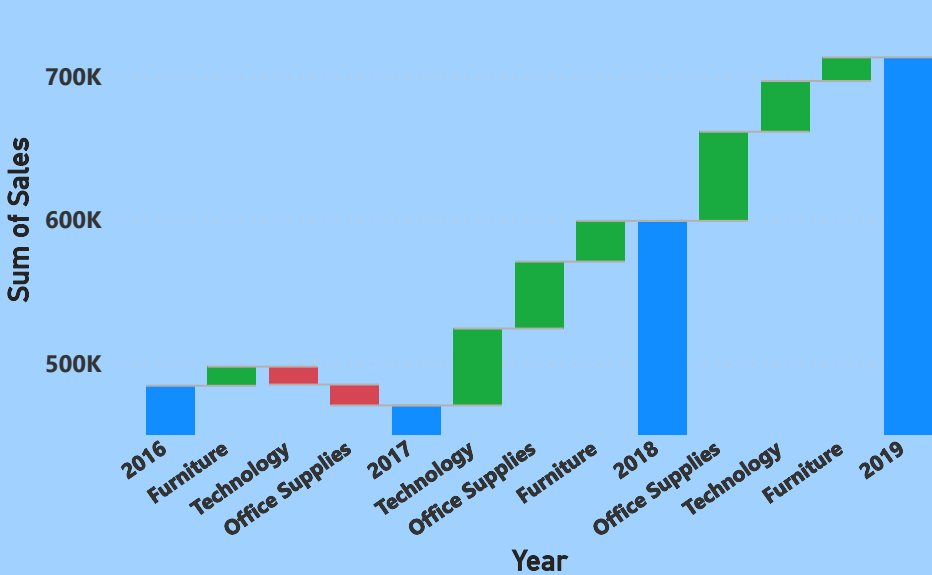
All

Sales Trend With Forcast

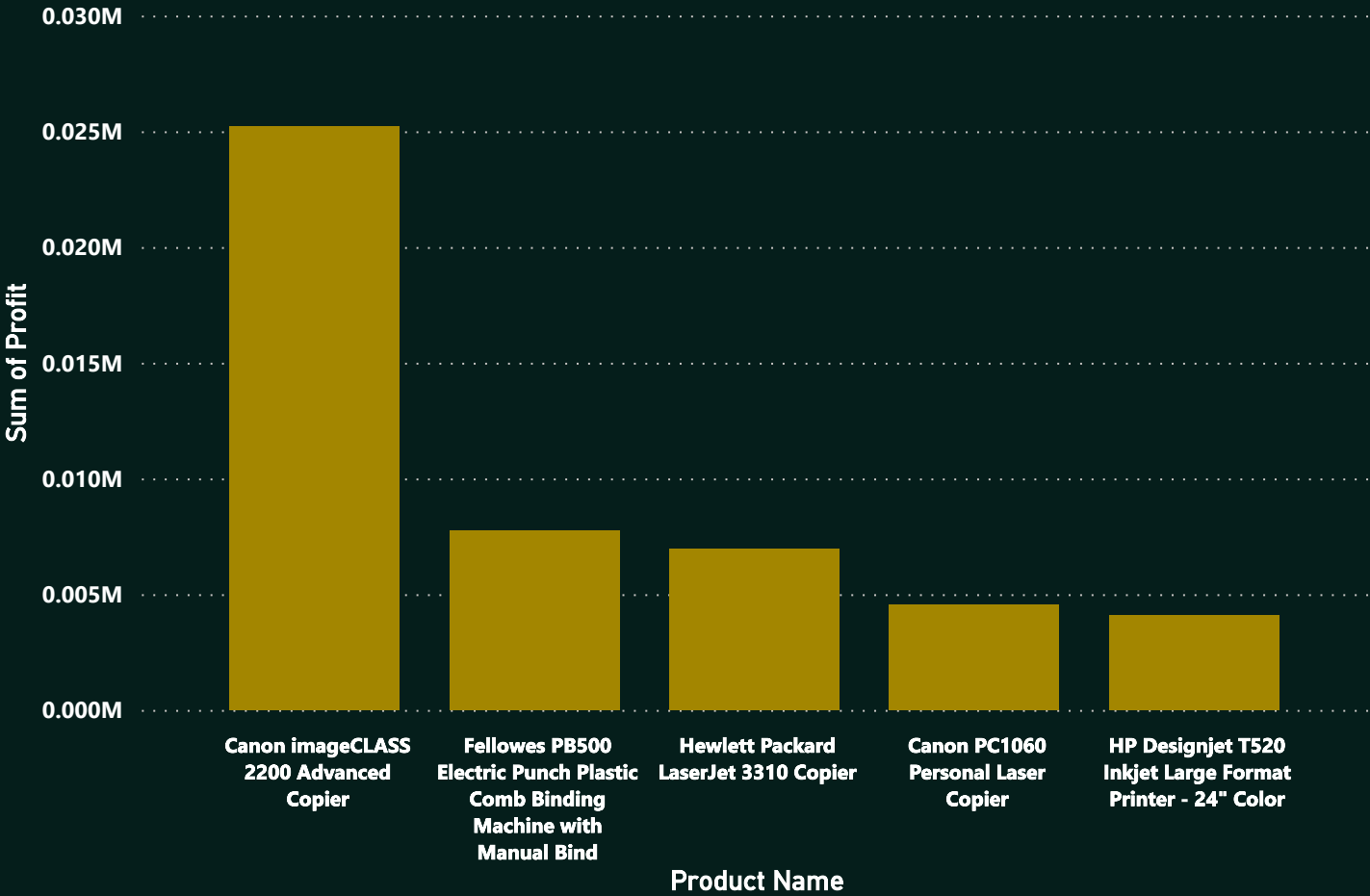


Sum of Sales by Month

● Increase ● Decrease ● Total ● Other



Profit by Product Name (Top 5)



Sub-Category Total Sales Total Profit Total Quantity

Phones	330,007.05	44,515.73	3289
Chairs	328,449.10	26,590.17	2356
Storage	223,843.61	21,278.83	3158
Tables	206,966.53	-17,725.48	1241
Binders	203,412.73	30,221.76	5974
Machines	189,238.63	3,384.76	440
Accessories	167,380.32	41,936.64	2976
Copiers	119,528.03	55,617.82	234
Bookcases	114,880.00	-3,472.56	868
Appliances	107,531.72	18,139.12	1728
Furnishings	91,705.16	13,059.14	3563
Paper	78,479.21	34,053.57	5178
Supplies	46,673.54	-1,189.10	647
Art	27,118.79	6,527.79	3000
Envelopes	16,476.40	6,964.18	906
Labels	12,486.31	5,546.25	1400
Fasteners	3,024.28	949.52	914
Total	2,267,200.42	286,398.13	37872