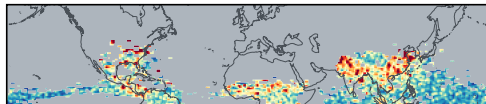
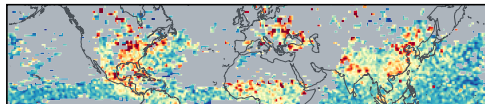


TROPOMI

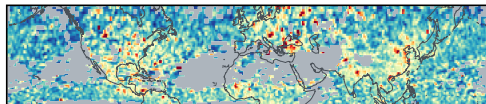
(a) 180 hPa ~ 330 hPa



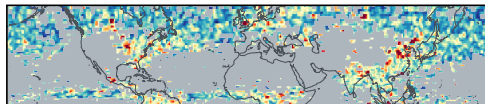
(b) 330 ~ 450 hPa



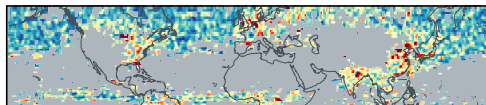
(c) 450 ~ 570 hPa



(d) 570 ~ 670 hPa



(e) 670 ~ 770 hPa



(f) 770 ~ 870 hPa

