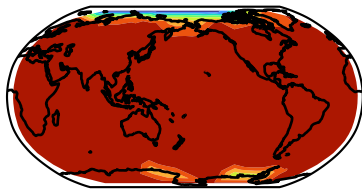


NETSW
Net surface shortwave flux

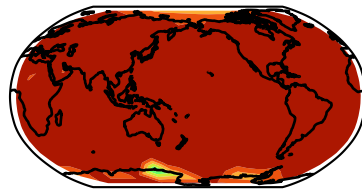
(a) CNN



(b) ED



(c) HSR



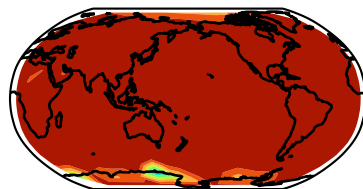
(d) MLP



(e) RPN



(f) cVAE



(g) UNET

